

# Relating transformation process, eco-design, composition and sensory quality in cheeses using PO2 ontology

Caroline Pénicaud, Liliana Ibanescu, Thomas Allard, Fernanda Fonseca, Stephane S. Dervaux, Bruno Perret, Herve Guillemin, S Buchin, Christian Salles, Juliette Dibie-Barthelemy, et al.

## ▶ To cite this version:

Caroline Pénicaud, Liliana Ibanescu, Thomas Allard, Fernanda Fonseca, Stephane S. Dervaux, et al.. Relating transformation process, eco-design, composition and sensory quality in cheeses using PO2 ontology. International Dairy Journal, 2019, 92, pp.1-10. 10.1016/j.idairyj.2019.01.003 . hal-02043246

## HAL Id: hal-02043246 https://agroparistech.hal.science/hal-02043246

Submitted on 22 Oct 2021

**HAL** is a multi-disciplinary open access archive for the deposit and dissemination of scientific research documents, whether they are published or not. The documents may come from teaching and research institutions in France or abroad, or from public or private research centers. L'archive ouverte pluridisciplinaire **HAL**, est destinée au dépôt et à la diffusion de documents scientifiques de niveau recherche, publiés ou non, émanant des établissements d'enseignement et de recherche français ou étrangers, des laboratoires publics ou privés.



Distributed under a Creative Commons Attribution - NonCommercial 4.0 International License

Version of Record: https://www.sciencedirect.com/science/article/pii/S0958694619300032 Manuscript\_a9c0f04125c4e771c150a3144636168d

1	Relating transformation process, eco-design, composition and sensory quality in cheeses using PO <sup>2</sup>
2	ontology
3	
4	
5	
6	Caroline Pénicaud <sup>a,</sup> *, Liliana Ibanescu <sup>b</sup> , Thomas Allard <sup>c</sup> , Fernanda Fonseca <sup>a</sup> , Stéphane Dervaux <sup>b</sup> ,
7	Bruno Perret <sup>a,d</sup> , Hervé Guillemin <sup>d,e</sup> , Solange Buchin <sup>e</sup> , Christian Salles <sup>c</sup> , Juliette Dibie <sup>b</sup> , Elisabeth
8	Guichard <sup>c</sup>
9	
10	
11	
12	<sup>a</sup> UMR GMPA, AgroParisTech, INRA, Université Paris-Saclay, 78850, Thiverval-Grignon, France
13	<sup>b</sup> UMR MIA-Paris, AgroParisTech, INRA, Université Paris-Saclay, 75005, Paris, France
14	<sup>c</sup> Centre des Sciences du Goût et de l'Alimentation, AgroSup Dijon, CNRS, INRA, Université Bourgogne
15	Franche-Comté, F-21000 Dijon, France.
16	<sup>d</sup> PLASTIC Platform, INRA, 78850, Thiverval-Grignon, France
17	<sup>e</sup> URTAL, INRA, 39800 Poligny, France
18	
19	
20	*Corresponding author. Tel.: +331 30 81 54 17
21	E-mail address: caroline.penicaud@inra.fr (C. Pénicaud)
22	

### 24 ABSTRACT

26	To provide answers to sustainability challenges, a database called BaGaTel, guided by the PO <sup>2</sup>
27	ontology, has been built to integrate data to reformulate dairy products taking into account
28	nutritional and sensory properties together with environmental concerns. In this paper, BaGaTel was
29	queried to address questions dealing with the eco-design of hard cheese processing, in relation to
30	composition, sensory quality and rheological properties. For the formulation of hard cheese, BaGaTel
31	made it possible to estimate missing data in a dataset supposing that samples have common
32	characteristics. For environmental concerns, BaGaTel gave hints about relevant data that need to be
33	acquired and made possible the estimation of missing data. The common vocabulary and structure
34	provided by the PO <sup>2</sup> ontology allowed combining and integrating into BaGaTel data from different
35	projects, giving relevant answers to different questions, and therefore proving its suitability as a
36	support tool for multi-criteria assessment of food systems.
37	

#### 38 1. Introduction

40	The food processing sector is facing sustainability challenges of growing complexity, such as
41	global warming, the increase in overweight, obesity or population ageing. These problems, while
42	having a tremendous impact on populations, urge the food industry to develop new strategies to
43	formulate well-balanced products in terms of nutritional requirements (e.g., less fat, sugar and salt),
44	animal/vegetable protein supply and sensory acceptability by consumers, while using eco-friendly
45	transformation processes. In this paper, we will focus on dairy products, which have been reported
46	to have a high environmental impact (Weidema et al., 2008) and more specifically cheeses. Cheeses
47	have a variety of compositions (e.g., different fat and protein types and content), structures (i.e.,
48	from liquid to solid) and micro-structures (e.g., fat droplets, protein networks), which open up many
49	reformulation opportunities for their production. However, even if a lot of studies have been
50	conducted on dairy products, considering on one hand the environmental impact of food processing
51	and on the other the nutritional and sensory quality of foods, there is no integrated study combining
52	all these data.
52 53	all these data. To tackle this challenge, data and knowledge from different domains in science (e.g.,
53	To tackle this challenge, data and knowledge from different domains in science (e.g.,
53 54	To tackle this challenge, data and knowledge from different domains in science (e.g., nutrition, sensory perception, eco-design, microbiology, biochemistry, process engineering) need to
53 54 55	To tackle this challenge, data and knowledge from different domains in science (e.g., nutrition, sensory perception, eco-design, microbiology, biochemistry, process engineering) need to be combined with data and knowledge from environmental analysis.
53 54 55 56	To tackle this challenge, data and knowledge from different domains in science (e.g., nutrition, sensory perception, eco-design, microbiology, biochemistry, process engineering) need to be combined with data and knowledge from environmental analysis. The environmental impact of food and food processing is seriously questioned. Food
53 54 55 56 57	To tackle this challenge, data and knowledge from different domains in science (e.g., nutrition, sensory perception, eco-design, microbiology, biochemistry, process engineering) need to be combined with data and knowledge from environmental analysis. The environmental impact of food and food processing is seriously questioned. Food products have been reported to contribute to 20–30% of European environmental impact (Tukker et
53 54 55 56 57 58	To tackle this challenge, data and knowledge from different domains in science (e.g., nutrition, sensory perception, eco-design, microbiology, biochemistry, process engineering) need to be combined with data and knowledge from environmental analysis. The environmental impact of food and food processing is seriously questioned. Food products have been reported to contribute to 20–30% of European environmental impact (Tukker et al., 2006). Life Cycle Assessment (LCA) is a standard method (ISO 14040:2006; ISO, 2006) that allows
53 54 55 56 57 58 59	To tackle this challenge, data and knowledge from different domains in science (e.g., nutrition, sensory perception, eco-design, microbiology, biochemistry, process engineering) need to be combined with data and knowledge from environmental analysis. The environmental impact of food and food processing is seriously questioned. Food products have been reported to contribute to 20–30% of European environmental impact (Tukker et al., 2006). Life Cycle Assessment (LCA) is a standard method (ISO 14040:2006; ISO, 2006) that allows quantification of the environmental impacts of a product, process or service during its whole life
53 54 55 56 57 58 59 60	To tackle this challenge, data and knowledge from different domains in science (e.g., nutrition, sensory perception, eco-design, microbiology, biochemistry, process engineering) need to be combined with data and knowledge from environmental analysis. The environmental impact of food and food processing is seriously questioned. Food products have been reported to contribute to 20–30% of European environmental impact (Tukker et al., 2006). Life Cycle Assessment (LCA) is a standard method (ISO 14040:2006; ISO, 2006) that allows quantification of the environmental impacts of a product, process or service during its whole life cycle, and it is widely applied to food systems (Roy et al., 2009) and more specifically on semi-hard

64 example, Berlin (2002) suggested that the environmental impact of semi-hard cheese should be

reduced by decreasing the wastage of the milk, but this could affect quality of the cheese.

66 There is thus a crucial need to take into account relevant parameters of food quality in any 67 environmental impact assessment. Product quality can be assessed by taking into account its sensory 68 quality, for instance. Sensory quality is the result of all the sensory modalities (i.e., aroma, taste and 69 texture) perceived during the physiological process necessary for in-mouth food breakdown and 70 varies with product formulation and technology. Relationships among food composition, structure, 71 sensory properties and food breakdown in the mouth have already been investigated by in vivo 72 and/or in vitro studies conducted on dairy products (Doyennette et al., 2011; Guichard, Repoux, 73 Qannari, Laboure, & Feron, 2017; Lauverjat, Deleris, Trelea, Salles, & Souchon, 2009; Lawrence et al., 74 2012). However, these studies were conducted on different dairy food products, did not measure the 75 same parameters and did not take into account environmental parameters. It is thus difficult from 76 these data to link quality assessment to environmental impact. The obtained data are also difficult to 77 compare because of (i) their heterogeneity (e.g., qualitative data such as flavour perception versus 78 quantitative or semi-quantitative data such as energy consumption), (ii) their measurement scales 79 (e.g., micro-structure of product vs impact of the whole system on global warming) and (iii) their 80 evolution over time: some measured properties may change over time through the different unit 81 operations for production (e.g., content in unsaturated lipids), whilst others do not (e.g., process 82 working conditions).

In addition, data are generally acquired during a specific research project, for a given food product and are focused on specific parameters. Because of natural variability of food products, it is hard to directly compare two products coming from different projects. Moreover, one project may not produce a great number of measurements: a standard experimental procedure is usually based on triplicates, which is relatively low from a statistical point of view. Besides, data coming from a specific project are generally stored in laboratory books and/or on personal computers of the persons involved in the project, and not widely shared with the scientific community.

The great challenge is thus to combine, aggregate and integrate all data and knowledge that have been collected in different projects covering specific domains. Data heterogeneity, their multiscales dimension, sparseness and their evolution over time through different unit operations of the production process represent important bottlenecks. Moreover, expert knowledge is often implicit and difficult to acquire. Nevertheless, data and knowledge storage and integration enriched with the bibliographic data is of utmost importance for sustainable process development.

96 To address data and knowledge integration, a relevant solution is the use of an ontology 97 (Doan, Halevy, & Ives, 2012). Ontology is defined as a formal common vocabulary of a given domain, 98 shared by the domain experts. Ontology is designed to represent the knowledge from one domain in 99 terms of concepts, relationships among these concepts and instances of these concepts (Guarino, 100 Oberle, & Staab, 2009). Moreover, publishing ontologies on the Linked Open Data (LOD) cloud 101 (http://linkeddata.org) and building networks of interconnected ontologies (Suárez-Figueroa, Gómez-102 Pérez, & Fernández-López, 2012) facilitate data integration and data sharing, such as giving access to 103 data from specific disciplines or data produced within specific geographic regions (Bizer, 2013). 104 In the food and human nutrition domain, eleven ontologies are listed on the portal providing 105 the map of agri-food data standards (http://vest.agrisemantics.org), a recent initiative within a 106 GODAN (Global Open Data for Agriculture and Nutrition) Action project (http://www.godan.info). For 107 instance, Food Track & Trace Ontology has been developed for traceability purposes, with the aim of 108 being connected with a global track and trace information system (Pizzuti, Mirabelli, Sanz-Bobi, & 109 Gomez-Gonzalez, 2014). This ontology has been extended into MESCO (Meat Supply Chain Ontology) 110 for supporting the management of meat traceability along the whole supply chain, from farmer to 111 final consumer (Pizzuti, Mirabelli, Grasso, & Paldino, 2017). Another example is the OFPE (Ontology 112 for Food Processing Experiment; Muljarto, Salmon, Neveu, Charnomordic, & Buche, 2014) dedicated 113 to food processing experiments and reused in AFEO (Agri-Food Experiment Ontology; Muljarto et al., 114 2017) to guide data integration in viticulture and winemaking. Moreover, close to environmental 115 concern, a decision support system has been created to allow the use of data found in the literature

to assess environmental sustainability of biorefinery systems (Lousteau-Cazalet et al., 2016). This
couples ontologies, soft computing techniques and environmental factor computation. However,
none of these ontologies was suited to represent a food transformation process described by a set of
experimental observations available at different scales and changing over time through the different
unit operations of the production process. Only such an ontology would permit handling of multicriteria indicators associating the quality of the food product, the transformation process constraints
and the environmental impact of the whole system.

123 With this objective, our collaborative network gathering scientists in food process, oral 124 physiology and sensory perception, eco-design and computer science, built a first ontology for the 125 eco-design of transformation processes (Dibie, Dervaux, Doriot, Ibanescu, & Pénicaud, 2016). This 126 ontology has been extended to PO<sup>2</sup>, a process and observation ontology in food science (available at 127 http://agroportal.lirmm.fr/ontologies/PO2/), to integrate data for the formulation of dairy products, 128 taking into account nutritional and sensory properties (Ibanescu, Dibie, Dervaux, Guichard, & Raad, 129 2016). A database, called BaGaTel, structured by the PO<sup>2</sup> ontology has been built, hosted by the 130 PLASTIC platform of INRA (http://www.pfl-cepia.inra.fr). Data from different sources (e.g., 131 experiments, papers, databases) are manually annotated with concepts and relations from PO<sup>2</sup> 132 ontology and are thus stored into specific EXCEL files that were previously designed according to the 133 structure of  $PO^2$ . Data from EXCEL files are uploaded into the BaGaTel database. Once the ontology 134 has been built, the specific vocabulary has been fixed, and the data and knowledge collected have 135 been integrated in a common database, the question of their querying and analysis for decision 136 support issues can be addressed. 137 The database and the vocabulary of the ontology have been designed for two 138 complementary applications. The first one is to allow researchers in food science to answer research 139 questions. The second is to help food producers formulate food products that answer different 140 constraints (nutritional, sensory, and environmental). The structure of the database and the

141 vocabulary had to be suitable to facilitate the querying of data by both researchers and food

142	producers. The objective of this paper is to demonstrate the ability and the suitability of the
143	developed tools to provide relevant data in response to questions which involve multi-criteria
144	indicators. Several questions in the context of formulation and environmental concerns are
145	addressed.
146	In Section 2, this paper presents the different data available on dairy products in BaGaTel
147	database, and more specifically on hard cheeses, with a focus on the parameters used to formulate
148	the requests. Section 2 also describes briefly PO <sup>2</sup> ontology. Section 3 reports on how the use of
149	BaGaTel database structured according to PO <sup>2</sup> allows answering to specific questions relating
150	process, product quality and eco-design parameters.
151	
152	2. Materials and methods
153	
154	2.1. Hard cheeses
155	
156	Among dairy products, cheese is widely consumed, especially in Europe and North America,
157	and is the main growth product within the dairy sector (Fox, 2011). Cheese is a fermented food
158	derived from milk. Although cheese making is a linear process, it involves many manufacturing steps
159	and at each step, different parameters can be measured for production control. This makes cheese a
160	very interesting model food product to study to understand and qualify the links among
161	manufacturing parameters, product quality and environmental impact. Considering the fact that a
162	great number of different types of cheese exists, due to the diversity of composition, processes and
163	ripening steps, the present paper will focus on hard cheeses and related model systems.
164	
165	2.1.1. Available data and addressed questions
166	There are a significant number of research projects conducted on hard cheeses, from which
167	data were successfully imported into the BaGaTel database following the PO <sup>2</sup> structure. Available

168 data on hard cheeses including technical process descriptions and parameters, composition and 169 structure of the studied cheese during different process steps and sensory perception parameters, 170 were collected during the following projects: TRUEFOOD (EU-FP6-FOOD-16264: 2006-2010; 171 https://cordis.europa.eu/result/rcn/46734\_en.html); SmartRipe (EU-FP7-KBBE-613827: 2013-2015; 172 https://cordis.europa.eu/project/rcn/111141 fr.html); and PRASEL (Programme de recherche en 173 alimentation sur le sel. French national project 2005-2008). Summaries of TRUEFOOD, SmartRipe and 174 PRASEL projects are provided as Supplementary material files SF1, SF2 and SF3, respectively. 175 Complementary data were imported into the field of in-mouth food breakdown, aroma and taste 176 compounds release and sensory acceptability from projects done on model cheeses similar to hard 177 cheeses (Bigaski Ribeiro et al., 2016; Boisard et al., 2013, 2014; Feron et al., 2014; Gierczynski, 178 Labouré, Sémon, & Guichard, 2007; Guichard et al., 2017; Lawrence et al., 2011; Mosca, Andriot, 179 Guichard, & Salles, 2015; Phan et al., 2008; Tarrega, Yven, Sémon, & Salles, 2008, 2011). 180 These projects covered a wide range of cheese composition (e.g., lipid, protein, salt, 181 microorganisms), technical processes from very simple model systems to real cheese production, 182 cheese structure at different scales, sensory perception (i.e., aroma, taste and texture), in-mouth 183 breakdown (e.g., masticatory parameters, food bolus structure), as well as in vitro and in vivo aroma 184 and taste compounds release. 185 Other data from a process eco-design project (CellExtraDry; Eco-design preservation 186 processes of functional yeast enriched with anti-oxidants. Funded by ANR-IC-Qualiment) were also 187 imported into BaGaTel, covering inputs and outputs used for the transformation processes (e.g., 188 consumptions and wastes of energy, water, steam) of stabilised micro-organisms, together with

189 quality data for yeasts (e.g., enumeration, antioxidant capacity), the processing conditions (e.g.,

190 temperature, pressure) and resulting environmental impacts computed by LCA. The summary of

191 CellExtraDry project is provided as Supplementary material file SF4. Energy consumption for

192 processes and processing conditions in the case of hard cheeses are also available from TRUEFOOD

193 (EU-FP6-FOOD-16264: 2006-2010) and SmartRipe (EU-FP7-KBBE-613827: 2013-2015) projects.

194	As not all parameters were measured at the same time on the same cheese sample, the aim
195	of this study is to investigate how and to what extent it is possible to benefit from data integrated
196	from different projects to answer to specific questions. Questions focus on relationships among
197	composition, sensory quality and rheological properties of hard cheeses, and also on their
198	environmental impact.
199	The first three questions addressed the problem of formulation by combining data about
200	cheese composition during production, sensory quality and rheological parameters. In fact, sensory
201	description and rheological parameters are commonly used in the literature to assess the quality of
202	cheese samples differing in composition and process (Foegeding, Brown, Drake, & Daubert, 2003;
203	Hailu et al., 2018). The last two questions address the environmental impact issue of the production
204	process. The questions were:
205	Q1. Which hard cheese sample has the highest value for "taste intensity"?
206	Q2. What is the composition (participant part) of this sample at different steps in the
207	process?
208	Q3. What are the characteristics (observation part) measured on this sample?
209	Q4. Which parameters need to be measured throughout the process to perform a LCA of the
210	sample?
211	Q5. What are the values of the relevant parameters (observation part) needed to conduct
212	the LCA?
213	
214	2.1.2. Hard cheese production process
215	Data imported into BaGaTel describe the production of French hard cheeses made from raw
216	cows' milk in the Franche-Comté region of eastern France. The general outline of French hard cheese
217	production steps can be described as follows (data from TRUEFOOD, 2008). The composition of the
218	milk is analysed (i.e., lipid, protein, lactose and water content) during the Milk reception step. Then, a
219	cream separator is used to separate the cream from the skim milk by turning the milk at high speed

220 at the Skimming step. During the Milk standardisation step, cream and skimmed milk are combined 221 to ensure a standard fat / protein ratio. The *Cooling* step consists of cooling the standardised milk in 222 refrigerated tanks. After pumping into the manufacturing vat, the milk is inoculated with lactic 223 starters during the Inoculation of the milk step. During the Renneting step, rennet is added to the 224 milk causing milk gelation. Different treatments are then applied to the milk in the vat at the Step in 225 the vat. To remove part of the whey trapped in the coagulated matrix, the curd is cut, then stirred 226 and heated. Withdrawal of whey is favoured by increasing outlet surfaces and by retracting the 227 matrix. In the Draining step, the mass of curd grains is separated from the whey, and put into moulds 228 during the Moulding step. During the Pressing step, the remaining intergranular whey is evacuated 229 and the cheese is given its final form. The *Demoulding* step consists in removing the cheese from the 230 mould in which it has been set to take its specific shape. During the *Pickling* step, the cheese is 231 immerged in an aqueous solution saturated with sodium chloride. Finally, the cheese is placed in 232 three successive ripening cellars with different controlled temperatures and relative humidities 233 where it is regularly rubbed with salt solution. During this *Cheese ripening* step, fermentations 234 continue and transform the cheese.

235

236 2.1.3. Sensory description of cheese samples

237 Sensory taste and texture profiles of cheeses were carried out by different trained panels 238 using conventional sensory profiling (AFNOR, 2009). The main attributes used in this paper to 239 describe the texture are springiness, firmness, granularity, hardness and moisture, while the 240 attributes used to describe the taste are taste intensity, salty, sour and sweet. Their definitions are 241 given in Table 1.

242

243 2.1.4. Rheological measurements

244 Rheological properties of the cheeses were determined by a uniaxial compression test at 245 constant displacement rate. Rheological measurements were made with a Texture Analyser TA XT2

246 (Stable Microsystems Ltd). During the test, the sample was compressed at a constant crosshead

speed according to its main axis between two parallel plates. Samples were compressed to 80 %

248 maximum deformation at 0.8 mm s<sup>-1</sup> between parallel plates. Using recorded force and displacement

249 data, engineering stress and Cauchy strain were calculated. From these data, the Young modulus MD

250 (kPa), fracture stress of (kPa), fracture strain εf (-), and work to fracture Wf (kJ m<sup>-3</sup>) were determined

as described by (Noël, Zannoni, & Hunter, 1996).

The Young modulus is an estimation of the apparent elastic modulus and characterises the elastic properties of the cheese. The work to fracture describes the total deformation work up to the

254 fracture. Fracture stress and the work to fracture describe the mechanical resistance of the cheese.

255 Fracture strain characterises the deformability of the cheese.

256

257 2.1.5. Life Cycle Assessment methodology

258 LCA can be divided in four steps: goal and scope definition, data inventory, impact

assessment and interpretation (ISO 14040:2006).

260 Step 1: Goal and scope definition. This phase consists in defining the objectives of the study, 261 system boundaries, functional unit, data needed, assumptions and limits. The goal of the LCA 262 presented in this paper was to show to what extent the BaGaTel database can help LCA practitioners 263 perform the data inventory step. A simplified LCA was thus performed on a specific sample to 264 illustrate the contribution of BaGaTel in a LCA approach. The system boundaries exactly fitted the 265 system described in section 2.1.2. The functional unit was the production of one cheese of 10.5 kg 266 ripened for 120 days, corresponding to the use of 115 L of raw milk. The data needed mainly came 267 from data included in databases, no complementary measurement was performed. Because of the 268 production process of the sample under study, no allocation had to be assumed. Obviously, such 269 assumptions on data and allocation can limit the reliability of the obtained results. Nevertheless, this 270 paper aims to show how the BaGaTel database can be helpful in LCA studies, but does not claim to 271 provide thorough LCA results. Such a simplified approach was sufficient to achieve our goal.

Step 2: Data inventory. This stage concerns quantification of the mass and energy flows used
and emitted by the system under study. Modelling of the system requires data collection for the
entire life cycle and this is often the most time-consuming stage of an LCA. Primary data are
measured data, secondary data are obtained from calculations or databases (e.g., Ecoinvent).
The data inventory is detailed in the results section to show how the BaGaTel database can be useful
to perform this step. Briefly, data used to perform the simplified LCA came from BaGaTel database,
supplemented by Ecoinvent database.

Step 3: Impact assessment. Environmental impacts are evaluated by using identified inputs 280 and outputs through specific indicators usually fixed in internationally recognised methods (e.g., 281 ILCD). In this paper, environmental impacts were calculated by using ILCD 2011 Midpoint+ method 282 (European Commission, 2011). This method provides environmental impacts with regards to sixteen 283 indicators (climate change, ozone depletion, human toxicity - non-cancer effects, human toxicity -284 cancer effects, particulate matter, ionising radiation HH, ionising radiation E (interim), photochemical 285 ozone formation, acidification, terrestrial eutrophication, freshwater eutrophication, marine 286 eutrophication, freshwater ecotoxicity, land use, water resource depletion, mineral, fossil and 287 renewable resource depletion). However, for clarity reasons, only results on climate change, ozone 288 depletion and acidification indicators are presented in the results section. System modelling and 289 impact assessment were performed by using Simapro software (V8.4.0.0 PRé consultant). 290 Step 4: Interpretation. An LCA is an iterative process and the aim is to analyse results and 291 hypotheses and discuss them at each step 1, 2 and 3. This will help decision makers to make an 292 improved choice. This paper aims at showing how the BaGaTel database can be helpful in LCA 293 studies, but does not claim to provide thorough LCA results. As a consequence, LCA assumptions and 294 results are not deeply discussed in this paper.

295

296 2.2. PO<sup>2</sup> ontology description

297

298	PO <sup>2</sup> ontology (Ibanescu et al., 2016) allows representation of a food transformation process
299	described by a set of experimental observations available at different scales and changing over time
300	through the different unit operations of the production process. Ontology is designed in two layers: a
301	core layer and a domain layer. The core layer is composed of three main parts, presented in Fig. 1
302	(adapted from Ibanescu et al., 2016).
303	The domain layer allows one to represent a specific domain, here the hard cheese production
304	process. PO <sup>2</sup> ontology description:
305	1. Part concerning the production <i>process</i> that contains the concepts: process, itinerary
306	and step. An <i>itinerary</i> is an execution of a production <i>process</i> , i.e., a set of interrelated
307	steps. It allows for description of different possible technological processes. A step is
308	characterised by its participants and its temporal duration.
309	2. Part concerning the <i>participant</i> that contains the concepts: product, mixture, material
310	and method. A participant may be a <i>mixture</i> , a <i>material</i> or a <i>method</i> . Each participant is
311	characterised by its experimental conditions. A <i>mixture</i> is characterised by its
312	composition (i.e. the <i>products</i> it contains). For instance, the <i>mixture</i> "cheese" is
313	composed of several products such as "proteins" and "lipids". Fig. 2 gives an excerpt of
314	the milk products hierarchy in the PO <sup>2</sup> domain ontology. Notice that the concept "hard
315	cheese" belongs to the concept "cheese", which belongs to the concept "milk products"
316	which belongs and to the core concept "product".
317	3. Part concerning the <i>observation</i> that contains the concepts: observation, scale and
318	attribute, which can be symbolic or quantitative. An observation observes a participant
319	(e.g., a mixture, a material) at a given <i>scale</i> during a given <i>step</i> . An observation stored in
320	BaGaTel allows one to have both raw and computed data about several different
321	attributes such as pH, taste intensity or energy consumption of the equipment.
322	PO <sup>2</sup> ontology is implemented in OWL 2 (https://www.w3.org/2001/sw/wiki/OWL) and its
323	core layer is available on the AgroPortal repository (http://agroportal.lirmm.fr/ontologies/PO2)
321 322	attributes such as pH, taste intensity or energy consumption of the equipment. PO <sup>2</sup> ontology is implemented in OWL 2 (https://www.w3.org/2001/sw/wiki/OWL) and its

324 under the license Creative Commons Attribution International 4.0 International (CC BY 4.0)

325 (https://creativecommons.org/licenses/by/4.0/).

PO<sup>2</sup> ontology guided the structure of the BaGaTel database, as detailed in Supplementary material file SF5, integrating and storing all the available data presented in Section 2.1.1. These data are represented with the standard format Resource Description Framework (RDF). RDF integrated data can be queried by using semantic queries expressed in SPARQL.

330

331 2.3. Implementation of data

332

In a first step, experts in food science, especially in food process, oral physiology, sensory
 perception and eco-design worked to develop a consensual vocabulary gathered in PO<sup>2</sup> ontology,
 which has been used for the structuring of BaGaTel.

336 In a second step, data were utilised in BaGaTel from different collaborative national or

337 international projects, theses and scientific publications from scientists involved in the NutriSensAl

338 project (http://plasticnet.grignon.inra.fr/PortailNutriSensAl/). BaGaTel contains data for different

types of parameters covering different steps of the process, raw materials (useful data to perform

340 LCA), composition of the food product at the different steps, structure of the food product,

341 evaluation of the environmental, sensory and nutritional qualities of the final product, taking into

account food breakdown in the mouth and digestive track when relevant.

In a third step, data from different projects dealing with the same type of food product were compared. The challenge was then to identify data that were comparable. For example, concerning cheese products, measurements made using various devices and different calibrations of the device, sensory evaluations were made with various panels and on products from different sensory spaces,

347 according to the specific project.

Thanks to our network of scientific and technical experts in the field, it was possible to
identify types of cheeses and parameters that could be compared among them. After selection of the

350	most relevant parameters, with the aim of always having the same parameter and same unit of
351	measurement, some transformations of data and adjustments were done. For example, all scores
352	obtained in sensory analysis were standardised on a 10-point scale. Physico-chemical data of
353	composition were all expressed as gram of the item concerned (lipid, protein, dry matter) per
354	kilogram of total product.
355	All these modifications and adjustments must absolutely be validated by experts in food
356	science and by scientists in charge of the thesis, the publication or the project.
357	
358	3. Results and discussion
359	
360	Results presented in this section aim at demonstrating the added value of the PO <sup>2</sup> ontology
361	for querying the BaGaTel database to answer questions that need data from different projects. The
362	integrated use of data coming from different projects allows for estimation of missing data in one
363	specific project from a combination of data from other projects.
364	
365	3.1. Combining data about hard cheese composition, process, sensory quality and rheological
366	parameters
367	
368	We chose to focus on "hard cheeses"; these cheeses have common characteristics, such as
369	composition, technological process and structure. In the BaGaTel database two projects, PRASEL and
370	TRUEFOOD, on real hard cheeses had common steps in their processing: renneting, draining,
371	pressing, moulding, demoulding, and ripening.
372	By using the RDF integrated data, BaGaTel was queried with Q1 (Which hard cheese sample
373	has the highest value for "taste intensity"?) by a SPARQL query shown in Supplementary material Fig.
374	S1. The answer, presented in Supplementary material Fig. S2, is sample "Fd24" that has a taste

intensity of 6.82/10. This sample also had the highest aroma intensity (6.45/10). This sample belongs

to TRUEFOOD project.

The answer to Q2 ("What is the composition of this sample at different steps in the process?") is given in Table 2. The lipid and protein content are given at three steps "milk reception", "in the vat" and "cheese ripening". Table 2 also shows the answer given by BaGaTel to Q3 ("What are the characteristics measured on this sample?"). The pH value has been measured at different steps ("moulding", "step in the vat", "demoulding") and the sensory properties have been measured at the "chewing" step.

No rheological properties could be found in BaGaTel database to answer to Q3, while these parameters are important to evaluate the quality of cheeses. Hence, it was necessary to estimate this missing data using data from other projects imported into BaGaTel.

The rheological parameters such as Young modulus have been demonstrated to be relevant to predict masticatory activity, especially with the aim of formulating food products for specific populations such as elderly people (Engelen, Fontijn-Tekamp, & Bilt, 2005; Peyron, Maskawi, Woda,

Tanguay, & Lund, 1997). They can be used to select samples that are easily broken down in the

390 mouth. Samples for this population are known to present reduced masticatory facilities. The aim of

391 the following query is to estimate rheological parameters for the sample Fd24 using relationships

between rheological parameters and sensorial parameters in BaGaTel.

We focused on one specific rheological parameter, Young modulus. The literature shows a good correlation between the Young modulus and the sensorial parameter "firmness" for cheese products (Foegeding et al., 2003), and for other food products like banana (Finney, Ben-Gera, &

396 Massie, 1967) and apple (Mohsenin, Cooper, Hammerle, Fletcher, & Tukey, 1965).

By using this correlation, we wanted to estimate the Young modulus value for sample Fd24.

398 Fig. 3 contains for all cheese samples in BaGaTel the value for the sensory characteristic "firmness" as

399 a function of the Young modulus in kPa. However, a poor correlation is observed between "firmness"

400 and "Young modulus" if we consider all the cheese samples in BaGaTel ( $R^2 = 0.37$ ).

- 401 However, if we focus only on cheese samples belonging to "hard cheese" category, the linear 402 relationship between "firmness" and "Young modulus" (Fig. 3, bottom right), is higher (R<sup>2</sup> = 0.74)
- 403 [Equation (1)]:
- 404 Firmness =  $0.0086 \times Young modulus + 1.95 (R<sup>2</sup> = 0.74)$  Equation (1)
- 405 To estimate Young modulus' of the sample Fd24, a selection was made among all samples.
- 406 The database was queried to identify samples characterised by the following criteria (query denoted
- 407 Q3bis):
- 408 1. belongs to the category "hard cheese" in the ontology,
- 409 2. has been characterised for its "firmness" and for its "Young modulus",
- 410 3. has a composition in terms of lipid content and protein content (in mg kg<sup>-1</sup> of cheese) at
- 411 the "ripening" step of the same order of magnitude as the sample Fd24 (± 20 %).
- 412 The assumption in criterion 3 is that the protein network and the lipid content play an
- 413 important role in the firmness of a product (Fu et al., 2018). Therefore, the query Q3bis imposed that
- 414 the protein and lipid content values of a sample could not be lower or higher than 20 % of the
- 415 respective values for the sample Fd24.
- 416 Only six samples matched all the criteria of the query Q3bis. A linear relationship exists
- 417 between "firmness" and "Young modulus" (Equation (2)):

418 Firmness=  $0.0074 \times Young Modulus + 3.1899$  (R<sup>2</sup> = 0.83) Equation (2)

The correlation between "firmness" and "Young modulus" is higher considering a selected
 set of samples [Equation (2), R<sup>2</sup>=0.83, Fig. 4] than for samples matching only the first two criteria of
 Q3bis [Equation (1), R<sup>2</sup>=0.74, Fig. 3].

- 422 Lipid and protein contents, firmness characteristic and Young modulus parameters of the six
- samples found in the BaGaTel database to answer the criteria from Q3bis are presented in
- 424 Supplementary material Fig. S3. As given in Table 2, the "firmness" value for the sample Fd24 was
- 425 4.64. Among the six samples from Fig. 4, one has a "firmness" value lower than 4.64 while the other
- 426 five samples have "firmness" values higher than 4.64. We chose the sample with the lower value (i.e.,

427 sample C1) and the sample with the value just above (i.e., sample C4). Therefore, the value of the 428 Young modulus of the sample Fd24 was estimated between the values of the Young modulus of 429 sample C1, i.e., 152.37 kPa, as lower limit and the value of the Young modulus of sample C4, i.e., 430 205.13 kPa, as upper limit (Fig. 4). 431 To have another estimation of the Young modulus value of sample Fd24, it was also possible 432 to use the linear relationships between firmness and Young modulus for hard cheeses. As sample 433 Fd24 has a firmness rating of 4.64, the calculated estimation of the value for the Young modulus 434 using Equation (2) was 196 kPa. This value is in the first estimated interval [152.37 kPa; 205.13 kPa]. 435 An estimation with Equation (1) that only takes into account criteria 1 and 2 of query Q3bis gave an 436 estimation of 312.5 kPa for Young modulus value for sample Fd24. This value is out of the previous 437 estimated interval. This validates the usefulness of criterion 3 in Q3bis for this estimation, assuming 438 that the relationship between firmness and Young modulus depends on the protein and lipid content 439 of the cheese. 440 Therefore, this approach can estimate the missing rheological parameters for hard cheese 441 samples by combining and reusing data from different projects. This estimation was only obtained by 442 mathematical thinking and has to be confirmed by a computation of numerous data sets or by 443 performing real experiments. 444 445 3.2. Combining data about hard cheese composition, processing and environmental impact 446 447 The other questions, Q4 and Q5, address environmental concerns to BaGaTel database. No

environmental data have been collected for the Fd24 sample. Therefore, this section will show how

BaGaTel database could be used to estimate environmental impact of sample Fd24.

450 Environmental impact has been quantified by using LCA in the CellExtraDry project (2014-

451 2016), in the case of production of stabilised micro-organisms. BaGaTel database can be very useful

452 to support life cycle inventory of data [step (ii) in LCA methodology] since it already contains data

453 coming from LCA inventories and results from the CellExtraDry project. The answer to the question

454 Q4 ("Which parameters need to be measured throughout the process to perform a Life Cycle

455 Assessment of the sample?"), is summarised in Supplementary material Table S1.

456 Measured parameters (e.g., electricity consumption, mass of water, volume of compressed 457 air) are obtained as well as the step when data related to these parameters have been collected. 458 That provides detailed items that have been previously measured to perform LCAs. LCA practitioner 459 then has to consider if these are relevant for their system, and if other similar items have to be 460 included. For instance, the mass of saccharose used for the fermentation step in CellExtraDry project 461 might not be relevant to a cheese production system. However, by analogy, a LCA practitioner can 462 easily extrapolate this result to conclude that it would be important to measure the initial mass of 463 raw milk. Combination of BaGaTel querying and expertise of a LCA practitioner is crucial to state all 464 relevant data that have to be gathered. This approach may help LCA practitioners to transfer 465 knowledge from one domain to another domain by suggesting relevant parameters to be measured. 466 This is possible thanks to the high-level description of the available data using the  $PO^2$  ontology. 467 The BaGaTel database can therefore be also queried to obtain relevant quantified data on 468 specified items. For instance, from Supplementary material Table S1, it can be deduced that energy 469 consumption is an important parameter, since it was measured at different steps (fermentation, 470 centrifugation, drying). The query Q5, ("What are the values of the relevant parameters needed to 471 conduct the Life Cycle Assessment?"), could be reformulated as "What is the energy consumption of 472 a French hard cheese production process?". Unfortunately, no data were directly available in the 473 BaGaTel database to answer this question. Nevertheless, because PO<sup>2</sup> ontology also integrates 474 material and methods related to the experiments, the BaGaTel database could be queried on this to 475 evaluate the energy consumption during the different steps of hard cheese production presented in 476 Section 2.1.2. For each step, the material used could be identified, duration of its use and power of 477 the equipment. Then energy consumption was calculated by using Equation (3):

478 Energy consumption = Power of equipment × Use duration of equipment Equation (3)

479 Results are presented in Table 3.

480

Mass flow data concerning sample Fd24 could also be obtained by querying BaGaTel

481 database, these are presented in Table 4.

482 Finally, using data described in Tables 3 and 4, supplemented by data and emission factors of 483 Ecoinvent database, a simplified LCA could be performed. This simplified LCA referred to the 484 production of one cheese of 10.5 kg ripened over 120 days, corresponding to the use of 115 L of raw 485 milk. A simplified LCA was performed, but not detailed, because this paper aims at showing how the 486 BaGaTel database can be helpful in LCA studies, but does not claim to provide thorough LCA results. 487 For this reason, LCA results will not be deeply discussed. Results for climate change, ozone depletion 488 and acidification indicators are presented in Fig. 5. For clarity reasons, other indicators are not 489 shown. Milk reception was the main contributor to climate change and acidification, as well as for 490 ten other indicators (not shown), due to raw milk production. On the other side, cheese ripening was 491 the main contributor to Ozone depletion, as well as for three other indicators (not shown), due to 492 energy demand by the ripening rooms. These results are consistent with other LCA studies which 493 showed that raw milk production and energy use during ripening were the main causes of 494 environmental impacts of ripened cheese (Berlin, 2002; Finnegan, Yan, Holden, & Goggins, 2017). 495 Finally, when a LCA practitioner has finished: LCA inventory data and LCA results can be 496 stored in the BaGaTel database, together with all the corresponding metadata (e.g. system 497 boundaries, functional unit, impact assessment method) necessary to eventually re-use them. From 498 these inventory and results, LCA data could enrich existing databases (e.g., LCA Food database, World 499 Food LCA database, Ecolnvent database) that are currently poorly documented with regards to 500 impacts due to processes as a function of (i) the food product submitted to the process and (ii) the 501 process operating conditions.

502

503 4. Conclusions

504

505	This study demonstrates that the common vocabulary and structure provided by $PO^2$
506	ontology allow for combining and integrating data from different projects in a common database,
507	BaGaTel, and therefore giving relevant answers to several questions. BaGaTel can add value to
508	evaluate the relevance of a data set to be used for the estimation of missing data for a specific
509	sample, taking into account the data available. The question addressing the formulation of hard
510	cheese, BaGaTel database could be useful in estimate missing data on cheese rheology, by restricting
511	the query to a set of samples with similar measured characteristics. On the question about eco-
512	design of a food product, it gave hints about relevant data that have to be acquired and could also be
513	useful in estimate missing data. Thanks to the fact that data on cheese quality, process and eco-
514	design are in the same database, it will now be possible to estimate missing data on the
515	environmental impact of projects only focused on food quality and also estimate relevant
516	parameters for food quality in samples from project only focused on eco-design. Such an approach is
517	very useful for knowledge and data capitalisation, as well as to produce new knowledge and data by
518	combining and integrating existing resources. As a consequence, the number of available
519	observations in the database is a key-parameter for making BaGaTel structured by PO <sup>2</sup> valuable. At
520	the same time, such a tool makes it possible to identify the lack of data, which have to be estimated
521	or experimentally measured, to be able to answer challenging questions.
522	Further work should be done to investigate to what extent open data available on the LOD
523	(Linked Open Data) could be reused in connection with PO <sup>2</sup> . In addition, by combining the presented
524	tools with artificial intelligence techniques, a decision support tool could be developed to formulate
525	future foods answering specific quality properties and produced with a controlled environmental
526	impact. This would be a big step towards more sustainable food systems.

528 Acknowledgements

- 530 This work was supported by the Qualiment Carnot Institute from French National Research
- 531 Agency through the NutriSensAl project (grant number 16CARN002601).

- 533 References
- 534
- 535 AFNOR. (2009). Analyse sensorielle, Recueil de normes. Saint Denis la Plaine, France: AFNOR.
- 536 Berlin, J. (2002). Environmental life cycle assessment (LCA) of Swedish semi-hard cheese.
- 537 International Dairy Journal, 12, 939–953.
- 538 Bigaski Ribeiro, J. C., Granato, D., Masson, M. L., Andriot, I., Mosca, A. C., Salles, C., et al. (2016).
- Effect of lactobionic acid on the acidification, rheological properties and aroma release of
  dairy gels. *Food Chemistry*, 207, 101–106.
- 541 Bizer, C. (2013). Interlinking scientific data on a global scale. *Data Science Journal, 12,* GRDI6–GRDI12.
- 542 Boisard, L., Andriot, I., Arnould, C., Achilleos, C., Salles, C., & Guichard, E. (2013). Structure and
- 543 composition of model cheeses influence sodium NMR mobility, kinetics of sodium release

and sodium partition coefficients. *Food Chemistry*, *136*, 1070–1077.

- Boisard, L., Andriot, I., Martin, C., Septier, C., Boissard, V., Salles, C., et al. (2014). The salt and lipid
- 546 composition of model cheeses modifies in-mouth flavour release and perception related to 547 the free sodium ion content. *Food Chemistry*, 145, 437–444.
- 548 Dibie, J., Dervaux, S., Doriot, E., Ibanescu, L., & Pénicaud, C. (2016). [MS]<sup>2</sup>O–A multi-scale and multi-

549 step ontology for transformation processes: Application to micro-organisms. In

- 550 O. Haemmerlé, G. Stapleton, & C. Faron Zucker (Eds.), Graph-based representation and
- 551 reasoning. Proceedings of the 22nd International Conference on Conceptual Structures (pp.
- 552 163–176). Berlin, Germany: Springer.
- 553 Doan, A., Halevy, A. Y., & Ives, Z. G. (2012). *Principles of data integration*. Waltham, MA, USA:

554 Morgan Kaufmann.

- 555 Doyennette, M., Deleris, I., Saint-Eve, A., Gasiglia, A., Souchon, I., & Trelea, I. C. (2011). The dynamics
- of aroma compound transfer properties in cheeses during simulated eating conditions. Food 556 557 Research International, 44, 3174–3181
- 558 Engelen, L., Fontijn-Tekamp, A., & Bilt, A. van der. (2005). The influence of product and oral
- characteristics on swallowing. Archives of Oral Biology, 50, 739–746.

- 560 European Commission. (2011). International reference life cycle data system (ILCD) handbook:
- 561 general guide for life cycle assessment: provisions and action steps (Institute for Environment and Sustainability). Luxembourg: Publications Office. 562
- 563 Feron, G., Ayed, C., Qannari, E. M., Courcoux, P., Laboure, H., & Guichard, E. (2014). Understanding
- 564 aroma release from model cheeses by a statistical multiblock approach on oral processing. 565 PLoS One, Article 93113.
- 566 Finnegan, W., Yan, M., Holden, N. M., & Goggins, J. (2017). A review of environmental life cycle
- 567 assessment studies examining cheese production. International Journal of Life Cycle 568 Assessment, 23, 1773–1787.
- 569 Finney, E. E., Ben-Gera, I., & Massie, D. R. (1967). An objective evaluation of changes in firmness of 570 ripening bananas using a sonic technique. Journal of Food Science, 32, 642–646.
- 571 Foegeding, E. A., Brown, J., Drake, M., & Daubert, C. R. (2003). Sensory and mechanical aspects of 572 cheese texture. International Dairy Journal, 13, 585–591.
- Fox, P. F. (2011). Cheese Overview. In J. W. Fuquay (Ed.), *Encyclopedia of dairy sciences* (2<sup>nd</sup> edn., 573 574 pp. 533–543). San Diego, CA, USA: Academic Press.
- 575 Fu, W., Watanabe, Y., Inoue, K., Moriguchi, N., Fusa, K., Yanagisawa, Y., et al. (2018). Effects of pre-
- 576 cooked cheeses of different emulsifying conditions on mechanical properties and
- 577 microstructure of processed cheese. Food Chemistry, 245, 47–52.
- 578 Gierczynski, I., Labouré, H., Sémon, E., & Guichard, E. (2007). Impact of hardness of model fresh
- 579 cheese on aroma release: In vivo and in vitro study. Journal of Agricultural and Food
- 580 Chemistry, 55, 3066-3073.

581	Guarino, N., Oberle, D., & Staab, S. (2009). What Is an Ontology? In S. Staab, & R. Studer (Eds.),
582	Handbook on ontologies (pp. 1–17). Berlin, Germany: Springer.
583	Guichard, E., Repoux, M., Qannari, E. M., Laboure, H., & Feron, G. (2017). Model cheese aroma
584	perception is explained not only by in vivo aroma release but also by salivary composition
585	and oral processing parameters. Food and Function, 8, 615–628.
586	Hailu, Y., Hansen, E. B., Seifu, E., Eshetu, M., Petersen, M. A., Lametsch, R., et al. (2018). Rheological
587	and sensory properties and aroma compounds formed during ripening of soft brined cheese
588	made from camel milk. International Dairy Journal, 81, 122–130.
589	Ibanescu, L., Dibie, J., Dervaux, S., Guichard, E., & Raad, J. (2016). PO <sup>2</sup> - A process and observation
590	ontology in food science. Application to dairy gels. In E. Garoufallou, I. Subirats Coll, A.
591	Stellato, & J. Greenberg (Eds.), Metadata and semantics research (pp. 155–165; proceedings
592	of 10 <sup>th</sup> International Conference, MTSR 2016. Göttingen, Germany). Berlin, Germany:
593	Springer.
594	Igos, E., Benetto, E., Baudin, I., Tiruta-Barna, L., Mery, Y., & Arbault, D. (2013). Cost-performance
595	indicator for comparative environmental assessment of water treatment plants. Science of
596	the Total Environment, 443, 367–374.
597	ISO. (2006). Environmental management - Life cycle assessment - Principles and framework (ISO
598	14040:2006; 2 <sup>nd</sup> edn.). Geneva, Switzerland: International Organisation for Standardisation.
599	Lauverjat, C., Deleris, I., Trelea, I. C., Salles, C., & Souchon, I. (2009). Salt and aroma compound
600	release in model cheeses in relation to their mobility. Journal of Agricultural and Food
601	Chemistry, 57, 9878–9887.
602	Lawrence, G., Buchin, S., Achilleos, C., Berodier, F., Septier, C., Courcoux, P., et al. (2012). In vivo
603	sodium release and saltiness perception in solid lipoprotein matrices. 1. Effect of
604	composition and texture. Journal of Agricultural and Food Chemistry, 60, 5287–5298.

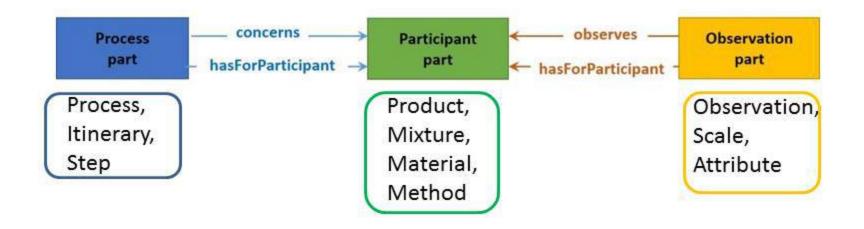
605	Lawrence, G., Salles, C., Palicki, O., Septier, C., Busch, J., & Thomas-Danguin, T. (2011). Using cross-
606	modal interactions to counterbalance salt reduction in solid foods. International Dairy
607	Journal, 21, 103–110.
608	Lousteau-Cazalet, C., Barakat, A., Belaud, JP., Buche, P., Busset, G., Charnomordic, B., et al. (2016). A
609	decision support system for eco-efficient biorefinery process comparison using a semantic
610	approach. Computers and Electronics in Agriculture, 127, 351–367.
611	Mohsenin, N. N., Cooper, H. E., Hammerle, J. R., Fletcher, S. W., & Tukey, L. D. (1965). "Readiness for
612	harvest" of apples as affected by physical and mechanical properties of the fruit. University
613	Park, PA, USA: Pennsylvania State University, College of Agriculture, Agricultural Experiment
614	Station.
615	Mosca, A. C., Andriot, I., Guichard, E., & Salles, C. (2015). Binding of Na+ ions to proteins: Effect on
616	taste perception. Food Hydrocolloids, 51, 33–40.
617	Muljarto, A. R., Salmon, JM., Charnomordic, B., Buche, P., Tireau, A., & Neveu, P. (2017). A generic
618	ontological network for Agri-food experiment integration – Application to viticulture and
619	winemaking. Computers and Electronics in Agriculture, 140, 433–442.
620	Muljarto, AR., Salmon, JM., Neveu, P., Charnomordic, B., & Buche, P. (2014). Ontology-based
621	model for food transformation processes - Application to winemaking. In S. Closs, R. Studer,
622	E. Garoufallou, & M. A. Sicilia (Eds.), Metadata and semantics research (pp. 329–343;
623	proceedings of 8 <sup>th</sup> International Conference, MTSR 2014. Karlsruhe, Germany). Berlin,
624	Germany: Springer.
625	Noël, Y., Zannoni, M., & Hunter, E. A. (1996). Texture of Parmigiano Reggiano cheese: Statistical
626	relationships between rheological and sensory variates. <i>Lait, 76</i> , 243–254.
627	Pénicaud, C., Monclus, V., Perret, B., Passot, S., & Fonseca, F. (2018). Life cycle assessment of the
628	production of stabilized lactic acid bacteria for the environmentally-friendly preservation of
629	living cells. Journal of Cleaner Production, 184, 847–858.

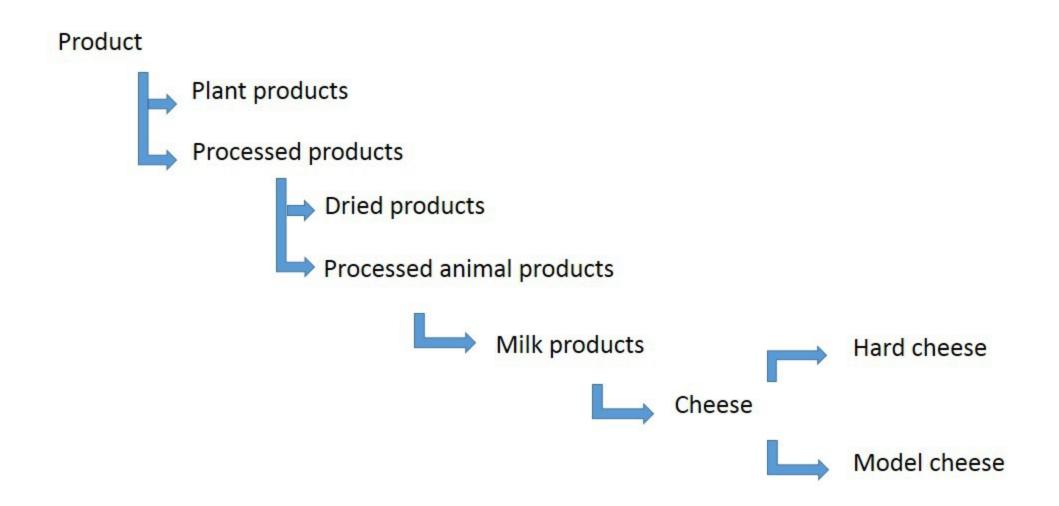
- 630 Peyron, M. A., Maskawi, K., Woda, A., Tanguay, R., & Lund, J. P. (1997). Effects of food texture and
- sample thickness on mandibular movement and hardness assessment during biting in man. *Journal of Dental Research*, *76*, 789–795.
- 633 Phan, V. A., Yven, C., Lawrence, G., Chabanet, C., Reparet, J. M., & Salles, C. (2008). In vivo sodium
- 634 release related to salty perception during eating model cheeses of different textures.
- 635 International Dairy Journal, 18, 956–963.
- Pizzuti, T., Mirabelli, G., Grasso, G., & Paldino, G. (2017). MESCO (MEat Supply Chain Ontology): An
- 637 ontology for supporting traceability in the meat supply chain. *Food Control*, *72*, 123–133.
- Pizzuti, T., Mirabelli, G., Sanz-Bobi, M. A., & Gomez-Gonzalez, F. (2014). Food Track & Trace ontology
   for helping the food traceability control. *Journal of Food Engineering*, *120*, 17–30.
- Roy, P., Nei, D., Orikasa, T., Xu, Q. Y., Okadome, H., Nakamura, N., et al. (2009). A review of life cycle
  assessment (LCA) on some food products. *Journal of Food Engineering*, *90*, 1–10.
- 642 Suárez-Figueroa, M. del C., Gómez-Pérez, A., & Fernández-López, M. (2012). The NeOn methodology
- 643 for ontology engineering. In M. C. Suárez-Figueroa, A. Gómez-Pérez, E. Motta, & A. Gangemi

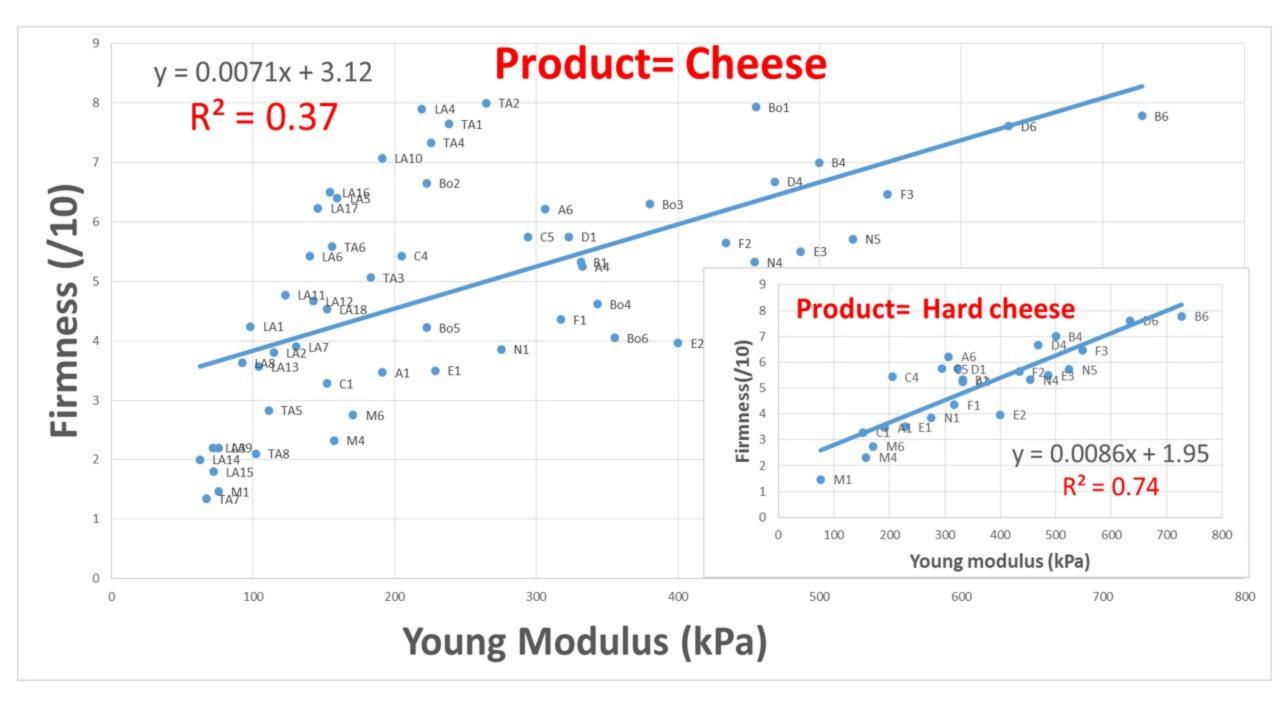
644 (Eds.), Ontology engineering in a networked world (pp. 9–34). Berlin, Germany: Springer.

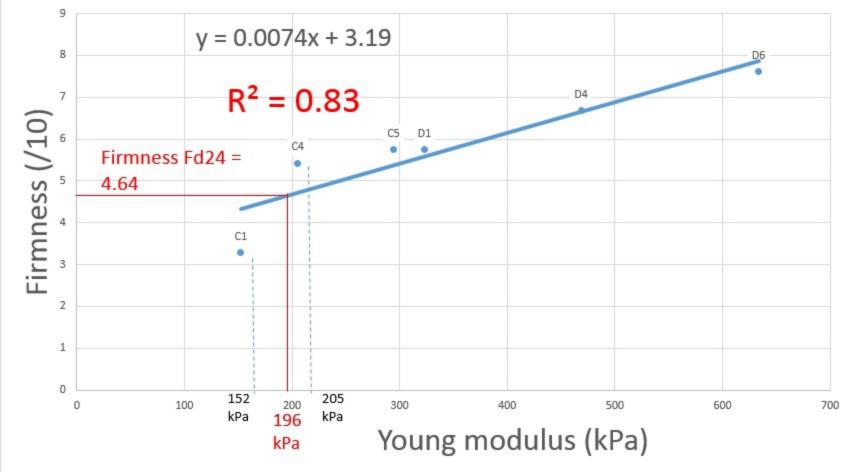
- Tarrega, A., Yven, C., Sémon, E., & Salles, C. (2008). Aroma release and chewing activity during eating
  different model cheeses. *International Dairy Journal*, *18*, 849–857.
- 647 Tarrega, A., Yven, C., Sémon, E., & Salles, C. (2011). In-mouth aroma compound release during cheese
- 648 consumption: Relationship with food bolus formation. *International Dairy Journal*, 21, 358–
  649 364.
- Tukker, A., Huppes, G., Guinée, J., Heijungs, R., de Koning, A., van Oers, L., et al. (2006).
- 651 Environmental impact of products (EIPRO). Analysis of the life cycle environmental impacts
- 652 related to the final consumption of the EU-25. Seville, Spain: European Commission, Joint
- 653 Research Centre.

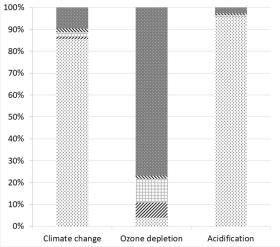
- 654 Weidema, B. P., Wesnaes, M., Hermansen, J., Kristensen, T., Halberg, N., Eder, P, et al. (2008).
- 655 Environmental improvement potentials of meat and dairy products (IMPRO). (p. 196). Seville,
- 656 Spain: European Commission, Joint Research Centre.











- Ripening
   Pickling
   Demoulding
   Moulding
- Pressing
- Draining
- Renneting
- Inoculation of the milk
- A Step in the vat
- Milk standardization
- Skimming
- Milk reception

The main attributes used during sensory profiling.

Sensory characteristic	Attribute	Definition or reference used
Texture	Springiness	Mechanical attribute related to the rapidity of shape recovery after the application of a deforming force (adapted from AFNOR, 2009)
Texture	Firmness	Mechanical textural attribute related to the force required to achieve a given deformation of the sample by teeth penetration (adapted from AFNOR, 2009)
Texture	Granularity	Geometrical textural attribute relating to the perception of the size, shape and amount of particles in a product (AFNOR, 2009)
Texture	Hardness	Mechanical textural attribute relating to the force required to achieve a given penetration, or breakage of a product (AFNOR, 2009)
Texture	Moisture	Surface textural attribute that describes the perception of water absorbed by or released from a product (AFNOR, 2009)
Taste	Overall taste intensity	Intensity of sensations perceived by the taste organ when stimulated by certain soluble substances (adapted from AFNOR, 2009)
Taste	Salty	Basic taste produced by dilute aqueous solutions of various substances such as sodium chloride (AFNOR, 2009)
Taste	Sour	Basic taste produced by dilute aqueous solutions of most acid substances (e.g., citric acid and tartaric acid) (AFNOR, 2009)
Taste	Sweet	Basic taste produced by dilute aqueous solutions of natural or artificial substances such as sucrose or aspartame (AFNOR, 2009)

Characteristics measured on the sample Fd24 at different steps of the production process.

Step	Characteristic	Value	Unit
Milk reception	Protein	35.0	g L⁻¹
Milk reception	Lipid	44.4	g L⁻¹
Step in the vat	Protein	35.1	g L⁻¹
Step in the vat	Lipid	38.5	g L⁻¹
Step in the vat	рН	6.61	None
Moulding	рН	6.32	None
Demoulding	рН	5.07	None
Chewing	Salty	4 .55	/10
Chewing	Fat	8.27	/10
Chewing	Firmness	4.64	/10
Chewing	Aroma intensity	6.45	/10
Chewing	Taste intensity	6.82	/10
Cheese ripening	Protein	313.4	g kg <sup>-1</sup>
Cheese ripening	Lipid	344.74	g kg⁻¹

Step	Material	Power	Usage	Electricity
		(kW)	duration	consumption
			(h)	(kWh)
Skimming	Cream separator	0.065	1	0.065
Cooling	Refrigerated tank	14.52	2	29.04
Step in the vat	Heating equipment	9	0.75	6.75
Step in the vat	Heating equipment	9	1.15	9.45
Cheese ripening	Maturing cellar 1	1.25	720	900
Cheese ripening	Maturing cellar 2	1.25	1080	1350
Cheese ripening	Maturing cellar 3	1.25	1800	2250

Energy consumption at different steps for French hard cheese production.<sup>a</sup>

<sup>a</sup> Results come from TRUEFOOD (2006-2010) project.

Step Material Amount Milk reception Milk 125 L Vat cleaning Sodium metasilicate 200 g Sodium carbonate 200 g Phosphoric acid 250 g Peracetic acid 250 g Hydrogen peroxide 250 g Ethanoic acid 250 g Pickling Pickle 25 L Cheese Ripening 1 Pickle and Smear 20 g Cheese Ripening 2 Pickle and Smear 20 g

Mass flow data involved in the production of sample Fd24.<sup>a</sup>

<sup>a</sup> Results come from TRUEFOOD (2006-2010) project.